
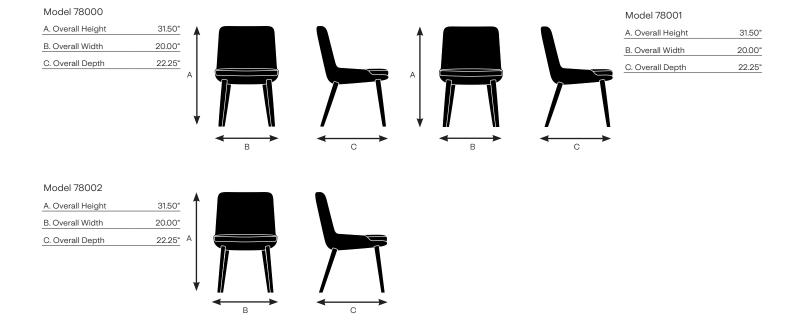
KEILHAUER Spec Sheet

Wunder



Design by EOOS Made by Keilhauer

	78000	78001	78002	
Seat	Side chair with ash legs	Side chair with walnut legs	Side chair with aluminum legs	
Seat Height	18.25"	18.25"	18.25"	
Seat Width	18.00"	18.00"	18.00"	
Seat Depth	17.00"	17.00"	17.00"	
Seat Pan Angle	2.2°	2.2°	2.2°	
Back				
Backrest Height	13.25"	13.25"	13.25"	
Backrest Width	17.50"	17.50"	17.50"	
Backrest Angle	105.8°	105.8°	105.8°	
Backrest to Seat Angle	103.6°	103.6°	103.6°	

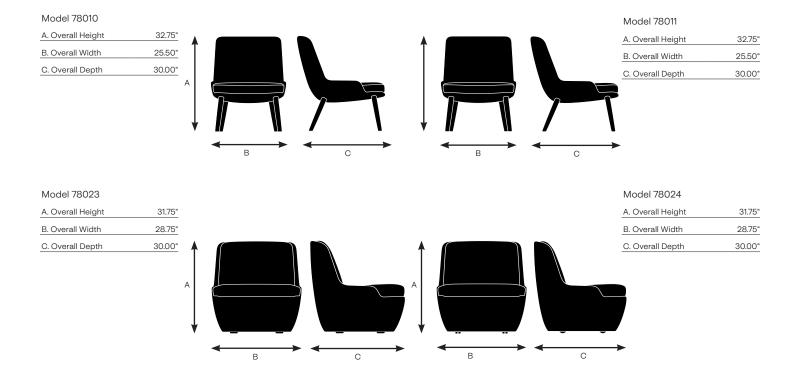


Construction Material

Seat and Cushioning Material	Rigid foam insert with CFC free polyurethane flex foam	
Back	CFC free polyurethane flex foam	
Frame	AISI 1018 steel and engineered plywood	
Base	Hardwood (walnut or ash) or polished aluminum 6061	

Design by EOOS Made by Keilhauer

	78010	78011	78023	78024
Seat	Lounge chair with ash legs	Lounge chair with walnut legs	Full lounge chair on glides	Full lounge chair on locking casters
Seat Height	16.75"	16.75"	17.25"	17.25"
Seat Width	22.50"	22.50"	26.25"	26.25"
Seat Depth	19.00"	19.00"	19.00"	19.00"
Seat Pan Angle	4.3°	4.3°	6°	6°
Back				
Backrest Height	16.00"	16.00"	14.50"	14.50"
Backrest Width	20.50"	20.50"	24.00"	24.00"
Backrest Angle	108.4°	108.4°	110.2°	110.2°
Backrest to Seat Angle	104.1°	104.1°	104.2°	104.2°



Construction Material

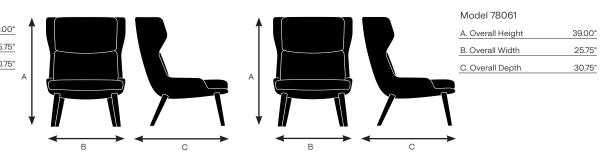
Seat and Cushioning Material	Engineered plywood insert with CFC free polyurethane flex foam	
Back	Engineered plywood insert with CFC free polyurethane flex foam	
Frame	Lounge Chair: AISI 1018 steel and engineered plywood, Full Lounge Chair: AISI 1018 steel, engineered plywood and rigid foam	
Base	Lounge Chair: Hardwood (walnut or ash), Full Lounge Chair: Rigid foam	

Design by EOOS Made by Keilhauer

	78060	78061	
Seat	Mid back lounge chair with ash legs	Mid back lounge chair with walnut legs	
Seat Height	16.75"	16.75"	
Seat Width	22.50"	22.50"	
Seat Depth	19.00"	19.00"	
Seat Pan Angle	4.3°	4.3°	
Back			
Backrest Height	22.25"	22.25"	
Backrest Width	20.50"	20.50"	
Backrest Angle	108.4°	108.4°	
Backrest to Seat Angle	104.1°	104.1°	



A. Overall Height	39.0
B. Overall Width	25.
C. Overall Depth	30.




Construction Material

Seat and Cushioning Material	Engineered plywood insert with CFC free polyurethane flex foam	
Back	Engineered plywood insert with CFC free polyurethane flex foam	
Frame	AISI 1018 Steel Frame with Engineered Plywood	
Base	Hardwood Legs (Ash or Walnut)	

Design by EOOS Made by Keilhauer

	78030	78031	78040	78041
Seat	Counter stool with ash legs	Counter stool with walnut legs	Bar stool with ash legs	Bar stool with walnut legs
Seat Height	24.00"	24.00"	30.00"	30.00"
Seat Width	16.75"	16.75"	16.75"	16.75"
Seat Depth	14.75"	14.75"	14.75"	14.75"
Seat Pan Angle	1.4°	1.4°	1.4°	1.4°
Back				
Backrest Height	10.50"	10.50"	10.50"	10.50"
Backrest Width	16.50"	16.50"	16.50"	16.50"
Backrest Angle	102.6°	102.6°	102.6°	102.6°
Backrest to Seat Angle	101.2°	101.2°	101.2°	101.2°



Construction Material

Seat and Cushioning Material	Rigid foam insert with CFC free polyurethane flex foam	
Back	CFC free polyurethane flex foam	
Frame	AISI 1018 steel and engineered plywood	
Base	Hardwood (walnut or ash)	

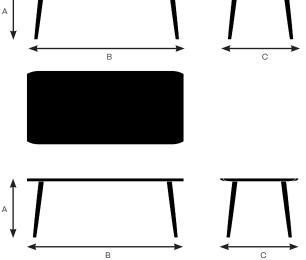
Design by EOOS Made by Keilhauer

	78100	78101	
	Ash conference table	Walnut conference table	
Table Top Width	72.00"	72.00"	
Table Top Depth	36.00"	36.00"	
Table Top Thickness	1.375"	1.375"	
Overall Weight	80.75 lbs	80.75 lbs	

Model 78100			
A. Overall Height	29.25"		
B. Overall Width	72.00"		
C. Overall Depth	36.00"		
D. Overall Footprint	30" x 66.5"		
		. —	-
		Î Î	
		А	

Model 78101

A. Overall Height	29.25"
B. Overall Width	72.00"
C. Overall Depth	36.00"
D. Overall Footprint	30" x 66.5"

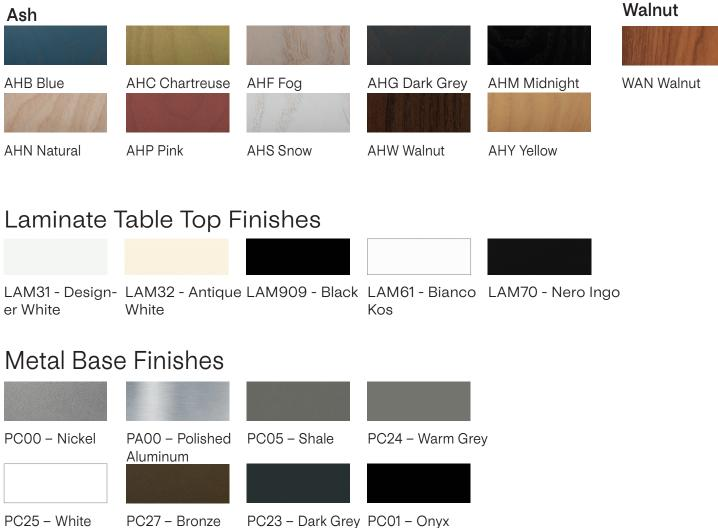


Construction Material

Base	Hardwood (walnut or ash)
Table Top	Hardwood (walnut or ash)

Design by EOOS Made by Keilhauer

Wood Base and Table Top Finishes



Foot Rail Finish

PC23 - Dark Grey